

DSP641 5W-20W Waterproof Rock Speaker



Features

- ➤ IP6 waterproof level
- ➤ Max SPL: 98±2dB
- ➤ 5"×1 full-range driver
- ➤ high-class resin material
- ➤ High sensitivity: 88±2dB
- > Heavy damage proof finish
- ➤ Built-in 100v/70v transformer
- ➤ Wide Freq.Resp.:100Hz-14kHz
- ➤ Power taps at 10W-20W@100V
- > Landscape garden loudspeaker

Description

DSP641 is a landscape garden speaker with built-in 70v/100v transformer. The 70v/100v transformer technique reduces line losses on longer distance and allows easy parallel connection of multiple loudspeakers.

The high-class resin enclosure is of rock shape and weatherproof. It is with heavy damage proof finish. Easy and secure installation in outdoor area.

It is an ideal choice for industrial and commercial applications in outdoor areas, such as train station, shopping mall, parking area and factory where background music and paging are needed.


Specification

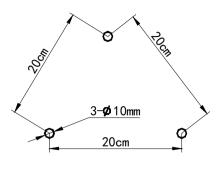
Model	DSP641	
Full-range	5"×1	
Rated Power	10W	
Max Power	20W	
Line Voltage	70/100V	
Sensitivity(1M,1W)	88±2dB	
Max SPL(1M)	98±2dB	
Freq. Resp	100Hz-14kHz	
Dimension(L×W×H)	250×320×420mm	
Weight	5.6kg	

PUBLIC ADDRESS SYSTEM

DIMENSIONS

INSTALLATION HOLE





Installation

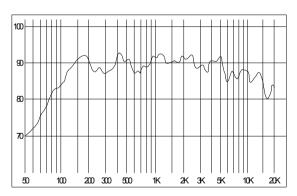
- 1. Setup a foundation like a round platform with concrete and set 3 screws (8mm) stretching out 3cm in it as shown above after concrete acidify continue;
- 2. Connect audio broadcasting wire to the speaker terminals according to the table below;

Power Line Voltage Terminals	70V	100V
RedBlue	5W	10W
RedWhite	10W	20W

- 3. Fix the speaker system with 3 nuts on screws of the foundation;
- 4. Finally, examine whether it is steady.

FREQ. RESPONSE

(dB SPL, 1W, 1m)



DISTORTION

(THD< 1.5% 1W, 1m, 2000Hz~10kHz)

